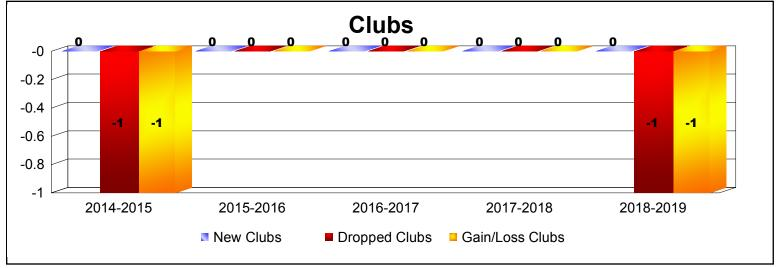
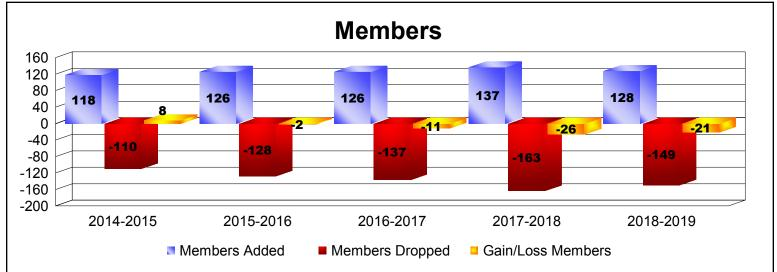
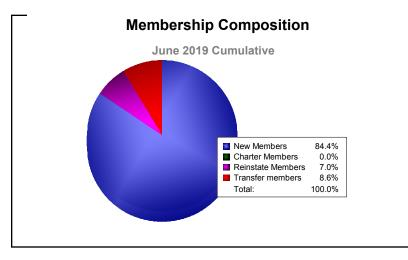
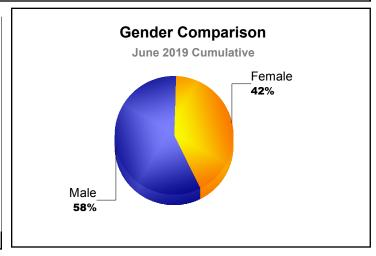
District A 5 ONTARIO As of June 2019 Cumulative

Year	New Clubs	Dropped Clubs	Gain/ Loss Clubs	New Members	Charter Members	Reinstate Members	Transfer Members	Total Member Added	Total Members Dropped	Gain/ Loss Members
2014-2015	0	-1	-1	109	0	3	6	118	-110	8
2015-2016	0	0	0	107	0	11	8	126	-128	-2
2016-2017	0	0	0	116	0	5	5	126	-137	-11
2017-2018	0	0	0	115	0	10	12	137	-163	-26
2018-2019	0	-1	-1	108	0	9	11	128	-149	-21
Average	0	0	0	111	0	8	8	127	-137	-10









MBR0065 Page 1 of 2 10/3/2019 3:07:28PM

District A 5 QUEBEC As of June 2019 Cumulative

Year	New Clubs	Dropped Clubs	Gain/ Loss Clubs	New Members	Charter Members	Reinstate Members	Transfer Members	Total Member Added	Total Members Dropped	Gain/ Loss Members
2014-2015	0	0	0	0	0	0	0	0	0	0
2015-2016	0	0	0	0	0	0	0	0	0	0
2016-2017	0	0	0	0	0	0	0	0	0	0
2017-2018	0	0	0	0	0	0	0	0	-2	-2
2018-2019	0	0	0	0	0	0	0	0	0	0
Average	0	0	0	0	0	0	0	0	0	0

